
# REVIEW PDF

#### KEY EXPRESSIONS

• What's your name?




My name is \_\_\_\_\_\_\_.



• I am from \_\_\_\_\_\_.

•Nice to meet you!

Nice to meet you too.



•What's your name?

My name is \_\_\_\_\_

•How do you spell your name?

•Where are you from?

•l'm from \_\_\_\_\_

•Nice to meet you!

Nice to meet you too

• to, meet, nice, you.

Nice to meet you.

•you, from?, are, where

•Where are you from?

•I, Australia., from, am

•I am from Australia.

•Too., to, nice, you, meet

Nice to meet you too.

•spell, name?, how, you, do, your

How do you spell your name?

#### STORY 1 WORKBOOK PAGE 3

```
#1
Bora: Hello, (What's) your name?
Mario: My name is Mario.
Bora: How do you ( spell ) your name?
Mario: M-A-R-I-O.
Bora: Where are you from?
Mario: I'm from ( Mexico ).
#2
Ben: Hello, my name is Ben.
Lisa: Hi, I'm Lisa. I'm ( from ) Australia.
     Where are you from?
Ben: I'm from the U.K.
      ( Nice ) to meet you, Lisa.
Lisa: Nice to meet you, too.
Staff: (Everyone )! Ready, set, go!
```

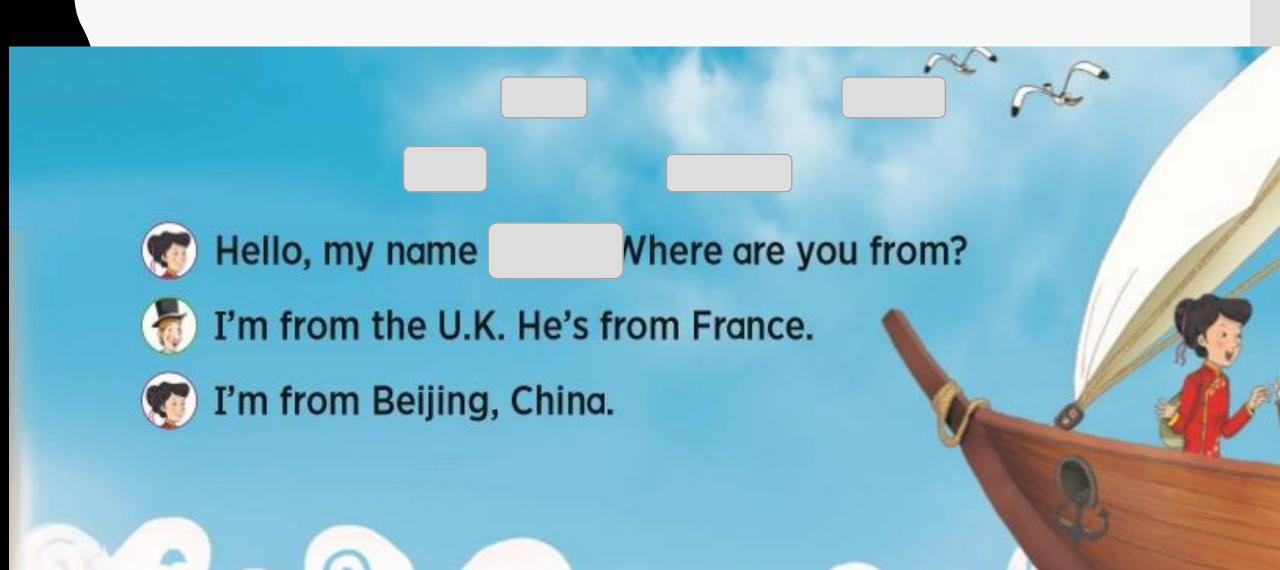
#### STORY 2 STORY 1 WORKBOOK PAGE 3

```
#1
Mr. Min: Good morning, everyone.
         We have a new (friend) today.
Tina: Hello, my name is Tina.
     Nice to meet you.
Students: Nice to meet you, too.
Suho: (Where) are you from, Tina?
Tina: I'm from Kenya.
#2
Tina: Hello, what's your name?
Ming: Hi, I'm Ming. I'm from (China).
#3
Ming: Tina, how do you spell your name?
Tina: T-I-N-A.
Ming: This is for you.
Tina: Oh, I like it. (Thank) you, Ming.
```

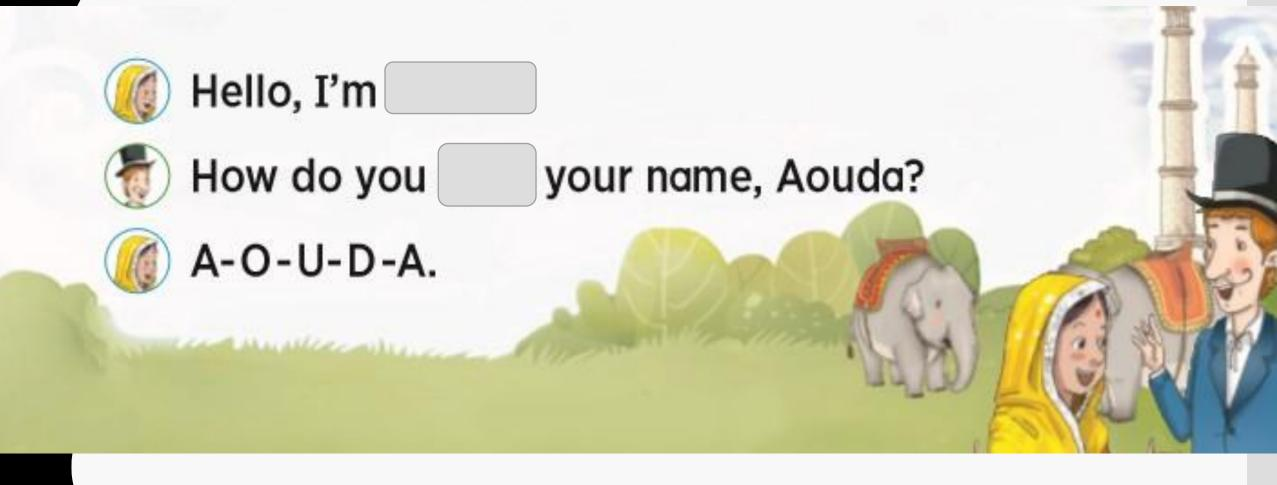
#### STUDENT BOOK - PAGE 16 - FILL IN THE MISSING WORDS



#### STUDENT BOOK - PAGE 17



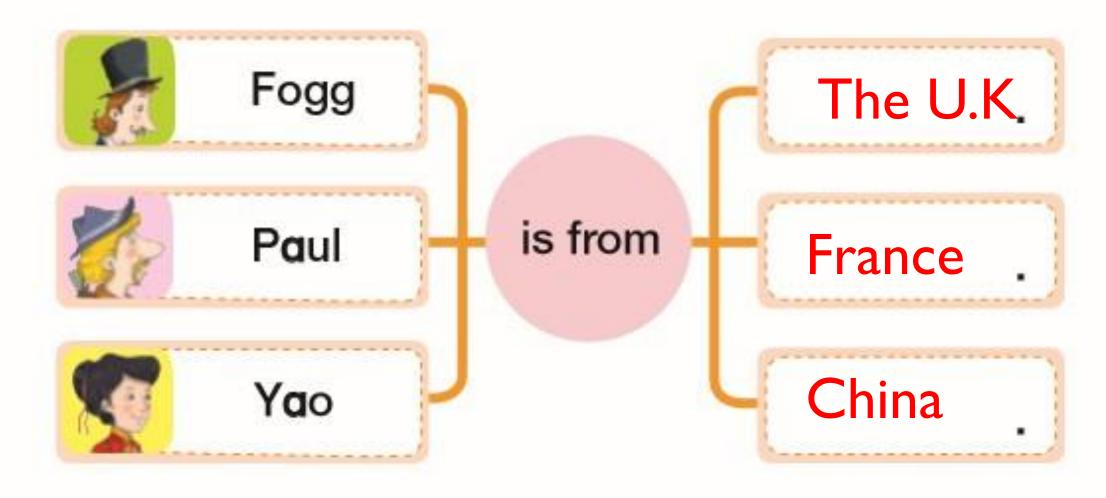
#### STUDENT BOOK - PAGE 17



#### STUDENT BOOK - PAGE 16



2. 글을 다시 읽고, 등장인물의 출신 국가를 써 봅시다.



#### SPEAKING PRACTICE



#### I'm from China






#### I'm from Korea







#### I'm from U.K






#### I'm from Mexico







### I'm from Kenya





#### I'm from Australia



#### MYSTERY GUEST GAME



Read before the lesson

## How to Play Choose 2 players for each round



- I. Player I will ask the question at the top of the page
  - Player 2 must choose a number
- 2. Teachers clicks on the number



3. Player 2 answers (based on the picture that is revealed)

Slides can be used to ask 3 different students

Ist slide

#### 2 PLAYERS



Player I



Player 2



I'm from




















I'm from


















I'm from \_













I'm from

















I'm from











