### Welcome to My Room · Writing Task: Write about your room. coat rack closet clock bookshelf computer dresser desk drawer trash can 1. Do you have your own room? 2. What is in your room?

# Unit 2 Writing Grade 4

## UNIT 2

### WEEK 4: LESSON I

- INTRO AND VOCABULARY
- WRITING BOOK PAGE 14



Grade 4 Writing Book

• Unit 2

Page 14



#### COAT RACK

#### CLOSET





#### **CLOCK**

#### **BOOKSHELF**





#### COMPUTER DRESSER



BED RUG



#### **DESK DRAWER**

#### TRASH CAN





Do you have your own room?

Yes, I do
No, I don't

What is in your room?

I have a \_\_\_\_\_ and a \_\_\_\_\_in my room

# UNSCRAMBLE THE WORDS!

# ompuertc



# computer

# hsrat nac



trash can

# olkcc



clock

## steolc



closet

## ersesrd



dresser

# edb



bed

## atoc cakr



coat rack

gru



rug

# koboheslf



bookshelf

# edks wrdera



desk drawer



# WEEK 4: LESSON 2

#### Week 4: Lesson 2

- Workbook page 15
- Prepositions and Michelle's Story

#### Michelle's Story

#### My Room

I'd like to tell you about my room.

I have my own room. I don't share it with my sister. My room is between my sister's room and my parents' room.

In one corner of my room, there is a bed. My desk is to the right of the bed. There is a poster of my favorite TV star on the wall. I also have a closet for my clothes.

My room is a bit small, but I like it.



#### Answer the Questions\_

1. Where is Michelle's room?

211111111111111111111

Her room is h

and her


2. Where is Michelle's desk?

Her desk is \_\_\_\_


the bed.

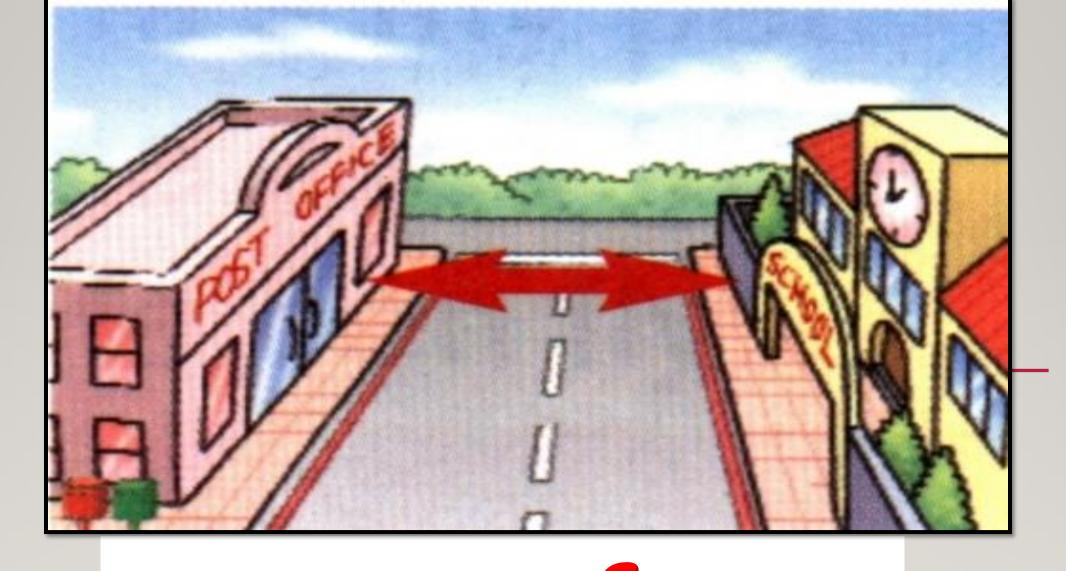
#### WARM UP

### SPOT THE DIFFERENCE



# Prepositions






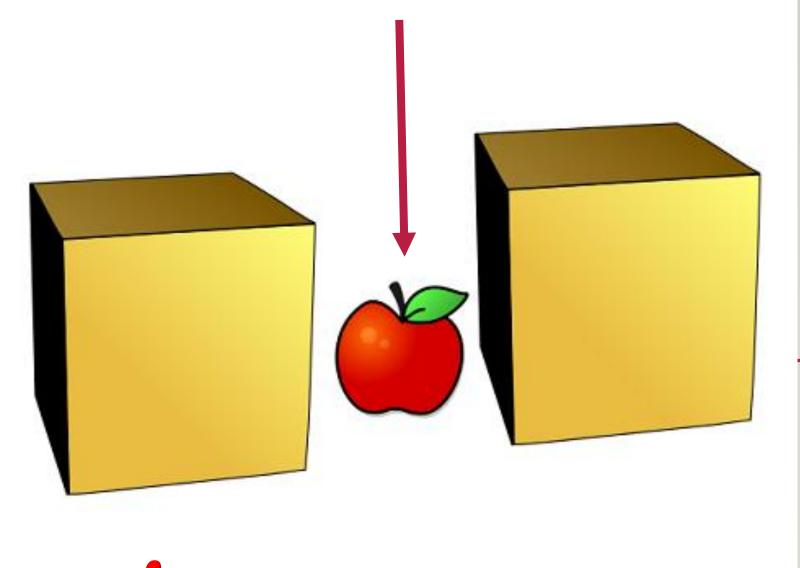
across from




in the corner




next to



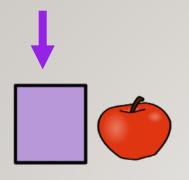
between



at the end of








#### The square it to the left of the apple


to the left of




The square it to the right of the apple

to the right of





# What do you have in your room? Use preposition to describe your room.

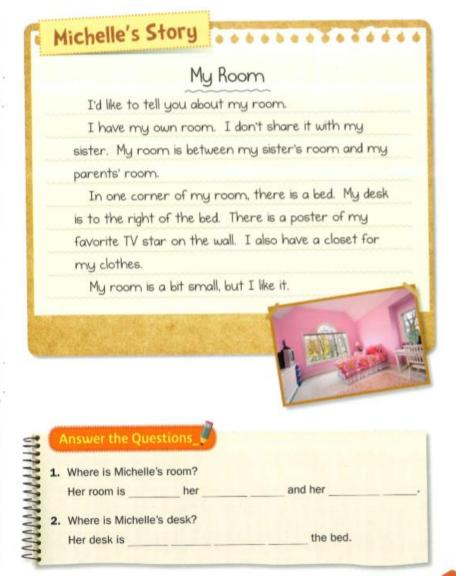








## Let's Read – Page 15



### Michelle's Story

#### My Room

- I'd like to tell you about my room.
- I have my own room. I don't share it with my sister. My room is between my sister's room and my parents' room.
- In one corner of my room, there is a bed. My desk is to the right of the bed. There is a poster of my favorite TV star on the wall. I also have a closet for my clothes.
- My room is a bit small, but I like it.

### Michelle's Story

### My Room- Title

Introduc I'd like to tell you about my room.

tion

I have my own room. I don't share it with my sister. My room is between my sister's room and my parents' room.

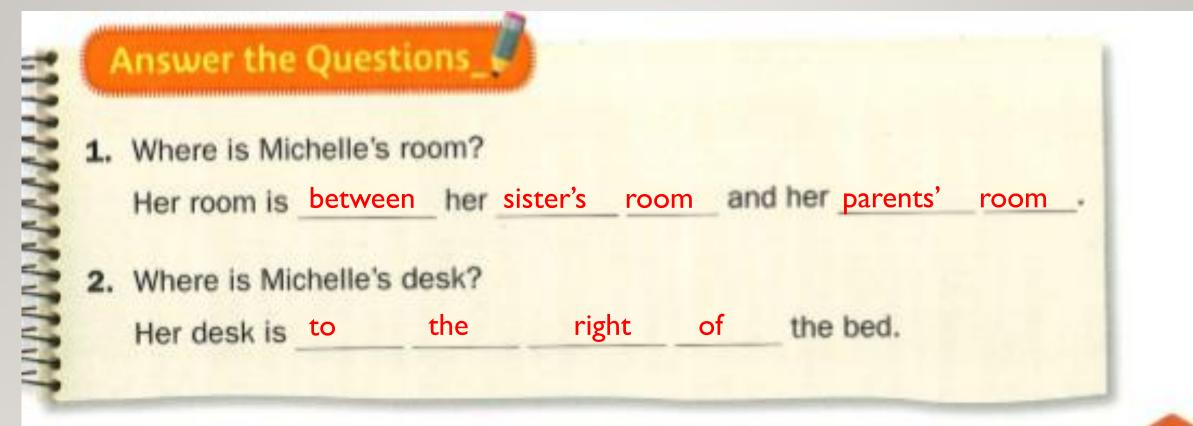
Body-

In one corner of my room, there is a bed. My desk is to the right of the bed. There is a poster of my favorite TV star on the wall. I also have a closet for my clothes.

Conclusion My room is a bit small, but I like it.

# Does Michelle have her own room? Does she share the room with anyone?

Yes, she has her own room. No, she doesn't share it with anyone



Unit 02 .

# What can you find in Michelle's room?

> A bed

> A desk

- > A poster of her favorite TV star
- > A closet

# Match the word with the picture



# Where are Michelle's things?

The poster of her favorite TV star on the wall










### How does she feel about her room?



It's a bit small but she likes it!

